


20th September 2022: Management

21st September 2022: Engineering

22" September 2022: Pharmacy

23rd September 2022: Applied Science



https://www.gtuicon.gtu.ac.in/

GTU - International Conference - GTU ICON 2022

Full Paper Format

PAPER ID: PCM****

[Paper Id Should be in TIMES NEW ROMAN 11, BOLD, CENTRED, UPPER CASE as shown above]

PAPER TITLE

[Paper Title should be in TIMES NEW ROMAN 14, BOLD, CENTRED, UPPER CASE as shown above]

Author Details should be as per below format in Times New Roman, 11-point, bold, centred

AUTHOR CODE	AUTHOR CODE	AUTHOR CODE	
Author Name	Author Name	Author Name	
Designation,	Designation,	Designation,	
Organisation	Organisation	Organisation	
Email Id	Email Id	Email Id	

Abstract [Abstract heading should Times New Roman, 12-point, bold, Justify Alignment]

Keywords should be in Times New Roman, 11 point, Justify aligned as shown below

Keywords: Innovation, technology, research projects, etc.

1 HEADING [Times New Roman, 12-Point, Bold, Upper Case And Justify Alignment]



1.1 Subsection [Times New Roman 12, bold, justify alignment and capitalize the first letter]

Content of Para: [Times New Roman 11-point, justify alignment]

1.1.1 Sub-subsection: [Times New Roman 11-point, Italic, justify alignment]

Content of Para: [Times New Roman 11-point, justify alignment]

REFERENCES [APA STYPE, Times New Roman, 12-point, bold, justify alignment]

Reference [Times New Roman, 10-point, justify alignment, upper and lower case] Einstein, A. (1916). General Theory of Relativity. Annalen der Physik 49(7), pp. 769-822.

Page setup and Margin: Set One Inch each side of the paper Line Spacing Single with 0pt before and after.

For Tables:

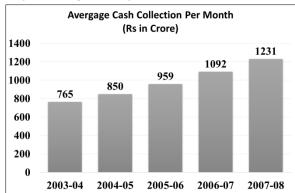
Every Table should have Heading/Name with Table Numbers as per below example and Source at bottom

Table: 1 List of Companies				

Source: BSE India Ltd.

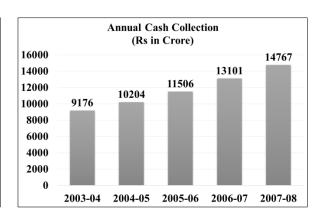
For Graphs:

Every graph must have Heading/Name with Numbers as per below example and **Source at Bottom**



Graph 2 Average Monthly and Annual Cash Collection

Source: Annual Report 2007-08, GUVNL

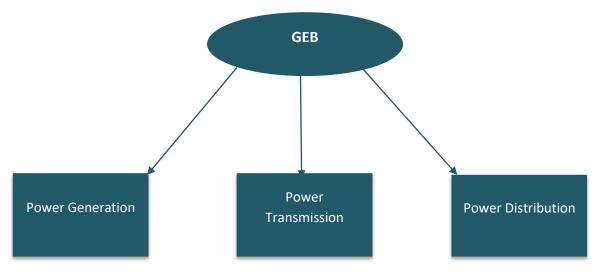


Colour of the Graph should be such that a reader should be able to easily differentiate, if printed in Black & White. So take care while selecting colours of LINES and BARS in the GRAPH.

For Images/Diagrams/Figures:

Every Image/Diagram/Figure must have Heading/Name with Numbers as per below example and Source at Bottom

Figure 1 Functions and Structure of GEB



Source: www.geb.gov.in

The paper must contain following sections/segments in the given flow:

Abstract
Introduction
Objectives
Research Methodology
Literature Review
Analysis Part
Findings
Conclusion
References

The desirable length of the paper including graphs, table, diagrams, references etc. is 15-16 Pages. Over lengthy paper may not get published, however the decision of the review committee will be final.

Plagiarism is not permitted.